

Family Engagement In the Trenches

Webinar 2: Administrator Planning and Organizing



Nyanda Finley de Santos



DIRECTOR OF FAMILY AND COMMUNITY ENGAGEMENT COMMUNITY SERVICES FOR CHILDREN, ALLENTOWN, PA "Hope is what we do over and over again until we change or something around us does."



Liz Bender, Family and Community Engagement Director Youth in Need in St. Louis, MO

- My team: Health Manager, Nutrition Manager, Health Services Associate
- We are part of the greater Services Team

What kind of reports are you putting together, either as separate assessments or combined?



Vhat are s	ome of the	strengths you	see in yourself and/or your family? What do you do well?	
uales son	algunas de	las fortalezas	que usted ve en si mismo y/o en su familia? Que hace bien usted?	

trengths / Fortalezas	ଓ∜₿◪₧~↗
	-
	*
Vhat are your interests? / Cuales son sus intereses?	ଓ♥₿◪∿๙
	(n)
	*
Vhat do you wish for yourself and/or your family?/ Que desea para usted y/o su familia?	© ♥ B Z D ∠?
	<u>_</u>
	-
pes your family have a need/interest that we can support? familia tione almuna nerecidad/interés en nue la nodamos auudar	
oes your family have a need/interest that we can support? familia tiene alguna necesidad/interés en que le podamos ayudar	
 familia tiene alguna necesidad/interés en que le podamos ayudar 	© # A 12 b 3
i familia tiene alguna necesidad/interés en que le podamos ayudar	© ♥ ฿ ๒ ₲ ∠²
 familia tiene alguna necesidad/interés en que le podamos ayudar 	ن ۴ ۵ ۵ ۲ ۲ ^۵
 familia tiene alguna necesidad/interés en que le podamos ayudar 	© ♥ 8 0 0 2 ²
rfamilia tiene alguna necesidad/interés en que le podamos ayudar	© ♥ 8 0 0 2 ²
 familia tiene alguna necesidad/interés en que le podamos ayudar 	© ♥ ⊟ ⊠ D ∠²
familia tiene alguna necesidad/interés en que le podamos ayudar yes, list needs/interests: / si respondió si liste las necesidades/intereses: re you in need of translation or interpretation services for home visits and/or parent-teacher conferences?	© ♥ B ⊠ D ∠²
familia tiene alguna necesidad/interés en que le podamos ayudar yes, list needs/interests: / si respondió si liste las necesidades/intereses: re you in need of translation or interpretation services for home visits and/or parent-teacher conferences? cessita traducción o interpretación en la visitas al hogar y/o en las reuniones de padre-maestro?	© * 8 2 0 2 ²

Excerpt from Family Partnership Agreement Module

Resources/Referral			
Was a referral made during the home visit?			
If yes, what agency or organization did you refer the family to?			
Need Associated with Referral			Excerpt from Parent Contact Summary Module
* Follow up on referrals from previous home visit.			/
Program Year			
Indicator/Area	EHS	-2022 HS	
Indicator/Area Referrals			
Indicator/Area Referrals # Adult Education YTD	EHS 1	HS 15	
Indicator/Area Referrals # Adult Education YTD # Asset Building Services YTD	EHS 1 2	HS 15 17	
Indicator/Area Referrals # Adult Education YTD # Asset Building Services YTD # Assistance to Families of Incarcerated	EHS 1 2 0	HS 15 17 0	
Indicator/Area Referrals # Adult Education YTD # Asset Building Services YTD # Assistance to Families of Incarcerated # Child Support Assistance YTD	EHS 1 2 0 0	HS 15 17 0 10	
Indicator/Area Referrals # Adult Education YTD # Assist Building Services YTD # Assistance to Families of Incarcerated # Child Support Assistance YTD # Clothing YTD	EHS 1 2 0 0 3	HS 15 17 0 10 18	
Indicator/Area Referrals # Adult Education YTD # Asset Building Services YTD # Assistance to Families of Incarcerated # Child Support Assistance YTD # Clothing YTD # Crisis Assistance YTD	EHS 1 2 0 0 3 3 3	HS 15 17 0 10 18 7	
Indicator/Area Referrals # Adult Education YTD # Asset Building Services YTD # Assistance to Families of Incarcerated # Child Support Assistance YTD # Child Support Assistance YTD # Crisis Assistance YTD # Crisis Assistance YTD # Domestic Violence	EHS 1 2 0 0 3 3 3 0	HS 15 17 0 10 18 7 1	Sample from
Indicator/Area Referrals # Adult Education YTD # Asset Building Services YTD # Assistance to Families of Incarcerated # Child Support Assistance YTD # Clothing YTD # Clothing YTD # Domestic Violence # Emergency YTD	EHS 1 2 0 0 3 3 3 0 0 0	H5 15 17 0 10 18 7 1 4	Sample from
Indicator/Area Referrals # Adult Education YTD # Asset Building Services YTD # Assistance to Families of Incarcerated # Child Support Assistance YTD # Clothing YTD # Crisis Assistance YTD # Domestic Violence # Emergency YTD # ESL YTD	EHS 1 2 0 0 3 3 0 0 2	H5 15 17 0 10 18 7 1 4 10	
Indicator/Area Referrals # Adult Education YTD # Asset Building Services YTD # Asset Building Services YTD # Assistance to Families of Incarcerated # Child Support Assistance YTD # Child Support Assistance YTD # Crisis Assistance YTD # Domestic Violence # Emergency YTD # ESL YTD # Food YTD	EHS 1 2 0 0 3 3 3 0 0 0	H5 15 17 0 10 18 7 1 4	and the second
Indicator/Area Referrals # Adult Education YTD # Asset Building Services YTD # Assistance to Families of Incarcerated # Child Support Assistance YTD # Clothing YTD # Clothing YTD # Domestic Violence # Emergency YTD # ESL YTD # Food YTD # Health YTD	EHS 1 2 0 0 3 3 0 0 2 1	HS 15 17 0 10 18 7 1 4 4 10 16	and the second
Indicator/Area Referrals # Adult Education YTD # Asset Building Services YTD # Asset Building Services YTD # Assistance to Families of Incarcerated # Child Support Assistance YTD # Child Support Assistance YTD # Crisis Assistance YTD # Domestic Violence # Emergency YTD # ESL YTD # Food YTD	EHS 1 2 0 0 3 3 0 0 0 2 1 4	HS 15 17 0 10 18 7 1 4 10 16 45	and the second
Indicator/Area Referrals # Adult Education YTD # Asset Building Services YTD # Assistance to Families of Incarcerated # Child Support Assistance YTD # Cothing YTD # Cothing YTD # Crisis Assistance YTD # Domestic Violence # Emergency YTD # ESL YTD # Food YTD # Health YTD # Housing Assistance YTD	EHS 1 2 0 0 3 3 0 0 2 1 4 8	HS 15 17 0 10 18 7 1 4 10 16 45 50	
Indicator/Area Referrals # Adult Education YTD # Asset Building Services YTD # Assistance to Families of Incarcerated # Child Support Assistance YTD # Crisis Assistance YTD # Crisis Assistance YTD # Domestic Violence # Emergency YTD # ESL YTD # Food YTD # Health YTD # Health YTD # Housing Assistance YTD # Job Training YTD	EHS 1 2 0 0 3 3 3 0 0 0 2 1 1 4 8 1	HS 15 17 0 10 18 7 1 4 10 16 45 50 18	Sample from FA2 Data Tour
Indicator/Area Referrals # Adult Education YTD # Asset Building Services YTD # Assistance to Families of Incarcerated # Child Support Assistance YTD # Child Support Assistance YTD # Crisis Assistance YTD # Crisis Assistance YTD # Domestic Violence # Emergency YTD # EsbL YTD # Food YTD # Health YTD # Health YTD # Housing Assistance YTD # Job Training YTD # Literacy or Education YTD	EHS 1 2 0 0 0 3 3 0 0 2 1 4 8 1 7	H5 15 17 0 10 18 7 1 4 10 16 45 50 18 75	
Indicator/Area Referrals # Adult Education YTD # Asset Building Services YTD # Assistance to Families of Incarcerated # Child Support Assistance YTD # Crisis Assistance YTD # Crisis Assistance YTD # Domestic Violence # Emergency YTD # Food YTD # Food YTD # Housing Assistance YTD # Housing Assistance YTD # Job Training YTD # Literacy or Education YTD # Mental Health YTD	EHS 1 2 0 0 3 3 0 0 2 1 4 8 1 7 2	HS 15 17 0 10 18 7 1 4 10 16 45 50 18 75 34	

0

2

0

10

Substance Abuse Prevention YTD

Transportation YTD

Data Review Process



What specifically are you looking for in your reports?

Question	Site 1	Site 2	Site 3	Site 4	Site 5	Site 6	Site 7	Average
2	4.36	4.27	4.30	4.57	4.27	4.66	4.42	4.41
3	4.76	4.50	4.74	4.75	4.41	4.91	4.46	4.65
4	4.52	3.98	4.19	4.33	4.29	4.19	4.10	4.23
5	4.68	4.59	4.48	4.67	4.47	4.69	4.38	4.57
6	4.40	4.23	4.16	4.50	4.34	4.19	4.27	4.30
7	4.75	4.74	4.58	4.74	4.62	4.66	4.32	4.63
8	4.52	4.39	4.68	4.75	4.60	4.53	4.40	4.55
9	4.12	4.23	4.30	4.25	4.27	4.36	4.11	4.23
12	4.72	4.82	4.70	4.58	4.53	4.88	4.35	4.65
13	3.86	3.88	3.79	4.17	4.13	3.73	3.76	3.90
14	4.80	4.57	4.66	4.83	4.45	4.62	4.46	4.63
15	4.84	4.80	4.86	4.96	4.74	4.96	4.56	4.82
16	4.64	4.41	4.73	4.97	4.56	4.82	4.35	4.64
17	4.64	4.86	4.69	4.96	4.65	4.96	4.56	4.76
18	4.64	4.58	4.80	4.78	4.63	4.79	4.54	4.68

Identify Trends Across Each Region

> Parent Trends separated from Program Trends



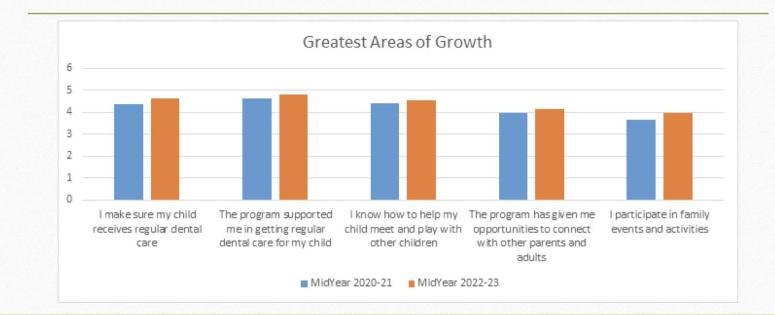
Family and Community Engagement

	Head Start			
Indicator Area	2019 - 2020	2020-2021		
Enrolled families with Family Goal Plan developed within 60 days	81%	84%		
Families with an individualized Engagement Goal YTD	80%	94%个		
Families completing Depression Screening YTD	88%	84%		
Families on schedule for home visits	97% (Aug-Mar)	99%		
Families participating in Family Workshop YTD	55%	24%		
Average Daily Attendance actual	86% (Aug-Mar)	93%		
Families receiving recognition YTD	20%	24%		
Families receiving one or more referral YTD	55%	50%		
Families receiving one or more service YTD	100%	100%		
Reported one or more impact of SUDs	26%	5%↓		
Families referred for SUDs prevention/intervention services	<1%	<1%		
Families receiving treatment for SUDs	<1%	1%		
Families experiencing homelessness at any time during the program year	6%	2%		
Of these, families referred to housing/homelessness resources	34%	_		
Of these, families obtaining permanent housing	15%	-		
Children with incarcerated parent	1%	1%		

Excerpt from End of Year Quarterly Report

How do your reports help quantify your CQI requirements for OHS?

Report to OHS



How do your reports help quantify your CQI requirements for OHS?

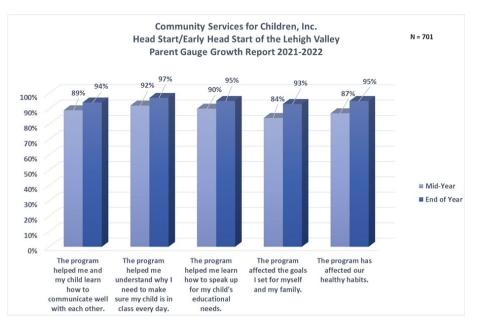
Are you finding duplicate information from multiple assessments?

How much do you rely on graphs and visuals to share from your collected data? What does that look like?

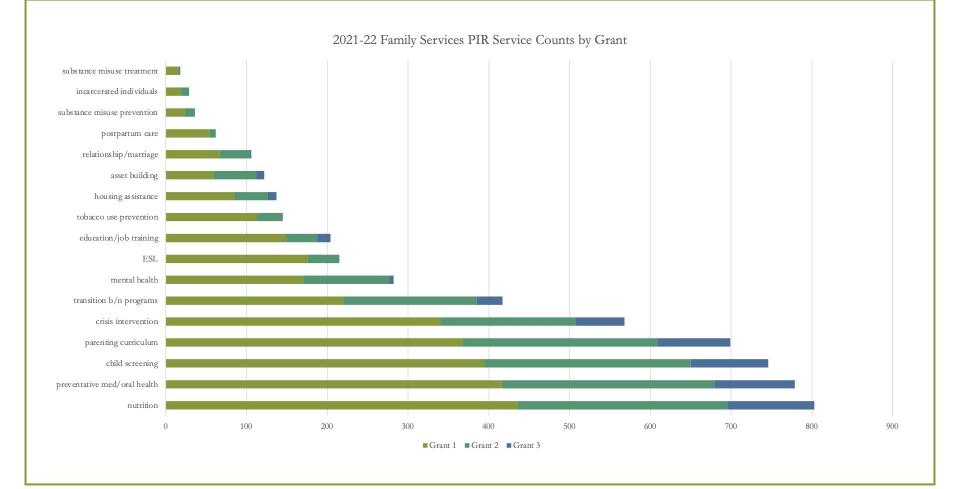


Family and Community Engagement

- Provided resources to address food insecurity, rental assistance/housing, health care, employment, job training, mental health, and crisis management, including **1129** direct <u>referrals</u> to Head Start and Early Head Start families.
- Supported Head Start families in completing <u>Kindergarten registration</u> for **483** children to schools across Lehigh and Northampton counties.
- Department provided approximately 3000 hours of <u>classroom coverage</u> support in Head Start and Pre-K Counts to keep classrooms open, as well as covering open positions within the Family Engagement team.



Sample Slide from EOY Policy Council/Board Presentation



Who are your stakeholders? What do you include in their reports?



Top Parent Trends

I make sure my child receives regular medical care.

I understand the effects of emotional and mental well-being on me and my family.

I try to have healthy habits for me and my family.

I am learning how to speak up for my child's educational needs.

have goals for my child's development and learning.

Sample slide from Policy Council Presentation



Family and Community Engagement

- Implemented comprehensive family services through in-person home visits to enrolled HS/EHS families, with 88% of enrolled families establishing a family goal plan during the 1st quarter.
- Provided resources to address needs such as food insecurity, rental assistance/housing, health care, employment, job training, mental health, and crisis management, including 285 direct referrals to HS/EHS families.
- Engaged 46% of HS/EHS families through Family Workshops or Family Play Groups during the 1st quarter
- Family Engagement Partners completed registration packets with the families of 258 children during the 1st quarter.



Sample Slide from BOY Policy Council/Board Presentation

When sharing reports with staff, what staff do you share with in particular?

Targeted Audience: Cooks, Nutrition Manager

Now, please tell me more about how the program has affected the healthy habits you have for yourself and your family.

- "Seeing what my child eats everyday it motivates me want to work to serve more healthy food in my home."
- "The healthy food that is served at the center exposes them to new things and then we are able to cook new things at home. They are more willing to try new things. This helps with meal planning as well."
- "Having the menu helps guide me on what is healthy to offer her. I figure Head Start is following some kind of health recommendations so would best things to offer her at home too."

How does your staff access their data?

How does the information you gather get implemented into the changes you make to your program?

What potential uses of the data are you looking to use in the future?

Questions?

Thank you Nyanda and Liz!!

